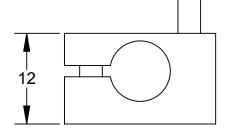
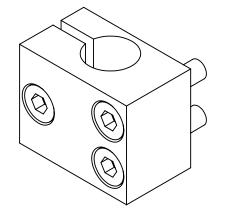
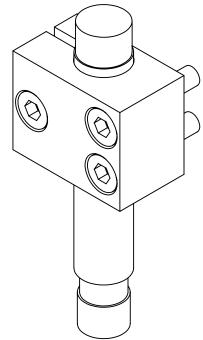
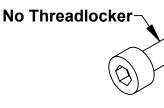
Rev.	Descriptio	on				Initi	ator	Date
02			ew is no	ow 14mm, D	im 5.2 was 7.2	LJH		12/20/16
o Threa	dlocke				-2X M3 S 242 / 12 Note 1	SHCS in-lbs		
1		20-TSS-			Tool Stan		ensor As	sembly
	NDUST UTOMA		PROP	1031 G Tel: +1 Fax: +1 ISO 90 PERTY OF ATI IN	Coodworth Driv 919.772.0115 1.919.772.825 01 Registered	re, Apex, NC Email: in Www.ati Company	27539, USA fo@ati-ia.co -ia.com	n m CED IN ANY
/interroth, 2		TITLE Tool S			nsor Assem		-	
SHE	EET 1 OF 1	SCALE	size B	DRAWING N 9630-2	IUMBER	-3315		REVISIC

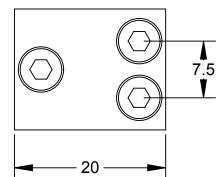


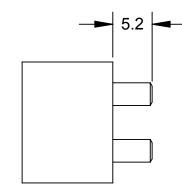






		Rev. [Descriptio	'n				Initiator	Date
		02 E	Eco 15132	2; 16mm Scr	ew is no	w 14mm, D	im 5.2 was 7.2	LJH	12/20/16
Shown with S Sensor not in	cluded)	o Thread		RT NUN			2X M3 SHCS 242 / 12 in-lbs Note 1 DESCRIPTION		
	1	1		20-TSS-		315	Tool Stand Prox	. Sensor As	sembly
NOTES: UNLESS OTHERWISE SPECIFIED. DO NOT SCALE DRAWING. ALL DIMENSIONS ARE IN MILLIMETERS.	Á		IDUST TOMA		PROPI	1031 G Tel: +1. Fax: +1 ISO 90	coodworth Drive, Apex, 919.772.0115 Ema 919.772.8259 www 01 Registered Compa dustrial automation, inc.	NC 27539, US, ill: info@ati-ia.co v.ati-ia.com ny NOT TO BE REPRODU	A om JCED IN ANY
	DRAWN BY: J. WI				tand F	Prox Ser	ON ORDER OR WITH PRIOR W	witten authorizati	
3rd ANGLE PROJECTION	PROJECT # -	SHEE	t 1 of 1	SCALE 2:1	size B	DRAWING N 9630-2	UMBER 0-TSS-SM-3315		revision 02





Notes:

1. Customer to use Loctite or similar thread locker and torque to listed torque value.

	`	^	•	
()	1	'	